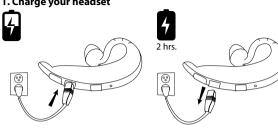
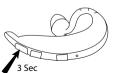
### 1. Charge your headset

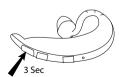


## 2. Turning your headset On and Off





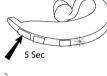




#### 3. Pairing the headset with your phone

1a: First time pairing: Turn headset on - automatic pairing mode





1b: Later pairing:



- 2. Activate Bluetooth on phone.
- 3. Press 'Yes' on the phone and confirm with PIN code **0000** (4 zeros).



3 Sec

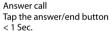




# Handefroo Bluetooth Headset is now ready for use

## 4. Using your headset





### 5. Volume control

Tap the volume button to increase the volume. Press and hold the volume to decrease the volume to your preferred level





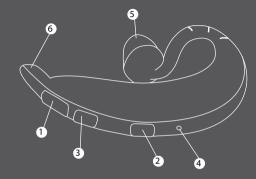
End call Tap the answer/end button < 1 Sec.



## 6. Wearing style

For optimal performance, wear the Jabra BT2020 and your mobile phone on the same side of your body or within line of sight.





www.jabra.com



Type: BTE1

Made in China FCC ID: BCE-BTE1 IC:2386C-BTE1





Bluetooth Headset

Quick Start Guide

Jabra

82-02803 RevB



© 2007 GN US Inc. All rights reserved. Jabra" is a registered trademark of GN A/S. All other trademarks included herein are the property of their respective owners. The Bluetooth's word mark and logos are owned by the Bluetooth SIG, Inc. and any use of such marks by GN US Inc. is under license. (Design and specifications subject to change without notice).

NEED MORE HELP?

**CUSTOMER CONTACT DETAILS:** 

1. Web: www.jabra.com/nasupport

Access website www.jabra.com for full user manual

(for the latest support info and online User Manuals)

Register your Jabra at jabra.com/nasupport

for news, support and competitions

2. Phone: 1 (800) 327-2230 (U.S. toll free) 1 (800) 489-4199 (Canada)

Bluetooth
■
Bluetooth
Bluetooth
■
Bluetooth
Bluetoo